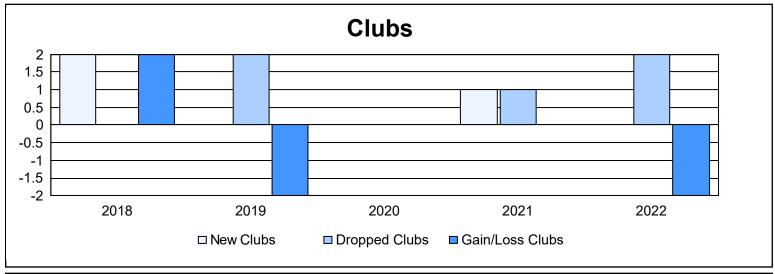
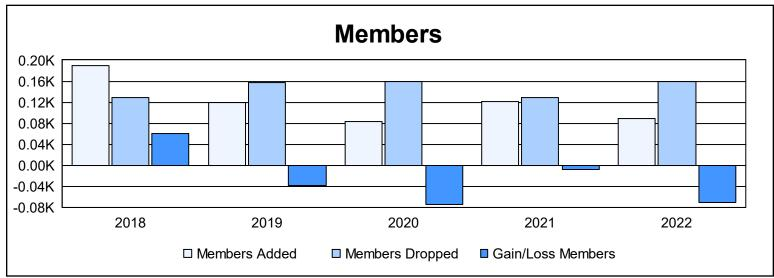
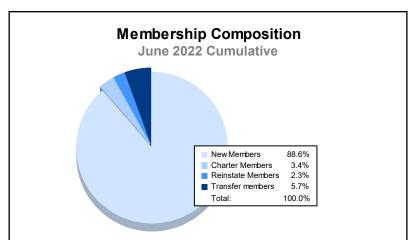
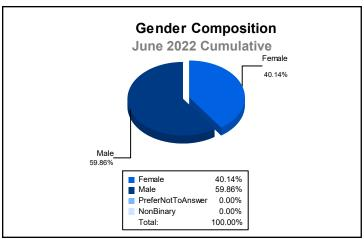
District 12 O As of June 2022 Cumulative

Year	New Clubs	Dropped Clubs	Gain/ Loss Clubs	New Members	Charter Members	Reinstate Members	Transfer Members	Total Member Added	Total Members Dropped	Gain/ Loss Members
2017-2018	2	0	2	126	51	6	6	189	129	60
2018-2019	0	2	-2	102	7	2	8	119	158	-39
2019-2020	0	0	0	64	2	6	12	84	159	-75
2020-2021	1	1	0	83	27	8	3	121	129	-8
2021-2022	0	2	-2	78	3	2	5	88	159	-71
Average	1	1	0	91	18	5	7	120	147	-27









MBR0065 Page 2 of 2 8/10/2022 3:04:37PM